

Super-Luminescent Light Emitting Diode Device


IPSDD1303 (1310nm)

Features

- Wide Optical Bandwidth
- · Very Low Spectral Ripple
- Output Power in SM Fiber and PM Fiber

Applications

- · Chromatic Mode Dispersion Measurement
- Broadband Light Source for Insertion Loss Test
- · Biomedical Imaging Device
- · Clinical Healing Equipment



Device Specifications

Parameter	Symbol	Min.	Тур.	Max.	Unit
Central Wavelength	$\lambda_{\rm c}$	1280	1310	1360	nm
3dB Bandwidth	$\Delta \lambda_{3 ext{dB}}$	50	55	-	nm
Output Power in SM Fiber	Po	5	7	-	mW
Spectral Modulation Depth _{p-p}	Δ	-	0.20	0.50	dB
Operating Current	I_{F}	-	300	400	mA
Back Facet Monitor	Available upon request				

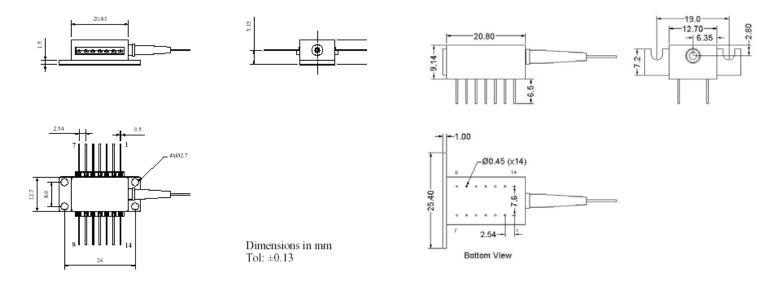
Absolute Maximum Ratings

Parameter	Min. Max.		Unit	
Operating Temperature	- 20 70		°C	
Storage Temperature	- 40	85	°C	
TEC Drive Current	-	1.5	A	
TEC Drive Voltage	=	- 3.6		
Maximum Current	500 mA			
Thermistor Resistance	10kΩ @ 25°C			
SLD Chip Temperature Setting	25°C			
Fiber Type	SMF/PMF/MMF			
Fiber Jacket	250μm tight buffer with 900μm loose tube			
Package	14-pin DIL/14-pin BUT/8-pin BUT			
Lead Solder Temperature	260°C for 10 Seconds			



Product Specification, Revision 1.51

Package Dimensions



14-Pin BUT Package

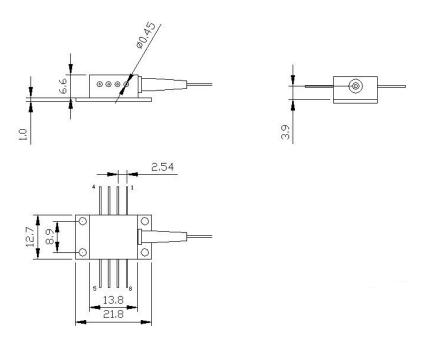
14-Pin DIL Package

Pin Definition

14-pin BUT package			14-pin DIL package				
Pin	Function	Pin	Function	Pin	Function	Pin	Function
1	TEC (+)	8	NC	1	TEC (+)	8	NC
2	Thermistor	9	NC	2	NC	9	SLD (-)
3	NC	10	SLD (+)	3	NC	10	Case
4	NC	11	SLD (-)	4	NC	11	Thermistor
5	Thermistor	12	NC	5	SLD (+)	12	Thermistor
6	NC	13	Case	6	NC	13	NC
7	NC	14	TEC (-)	7	NC	14	TEC (-)

• If the SLD is ordered with a Back Facet Monitor, Pin 7 is PD-Cathode and Pin 8 is PD+Anode





8-Pin BUT Package

Pin Definition

8-pin BUT package				
Pin	Function			
1	TEC (+)			
2	NC			
3	NC			
4	SLED (+)			
5	SLED (-)			
6	Thermistor			
7	Thermistor			
8	TEC (-)			



Part Numbering System

	IPSD	DXXXX		
Model: IPSDDXXXX: SLD I	evice			
Package: 1: 14-pin DIL 2: 8-pin Butterfly 3: 14-pin Butterfly				
Fiber Type: 1: SM Fiber 2: PM Fiber	3: MM Fiber			
Jacket Type: 1: 900μm 2: 250μm tight buffer				
Connector Type:				
0: No Connector 3: FC/APC 4: FC/UPC	7: SC/APC 3: SC/UPC			

Back Facet Monitor:

Available upon request

Example: IPSDD0805-1224: 850nm SLD in 14-pin DIL with 250µm tight buffered PM Fiber with FC/UPC connectors

Corporate Office

250 North Mines Rd Livermore, CA 94551 Tel: 925.606.8809 Fax: 925.606.8810 www.inphenix.com sales@inphenix.com